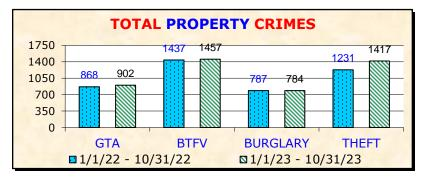
## LET'S GET INVOLVED — HELP FIGHT CRIME IN OUR NORTH HOLLYWOOD NEIGHBORHOOD

The Los Angeles Police Department depends on us, the residents and businesses of North Hollywood, to help fight crime in our neighborhood.

The communities served by the North Hollywood LAPD include North Hollywood, Studio City, Valley Village, Toluca Lake, West Toluca Lake, and a portion of Sun Valley.

We hope that access to local crime statistics may help the residents and businesses of North Hollywood to better understand the challenges we face as a community.

## NoHo Property Crimes



YEAR-TO-DATE	TOTA	L PROPE	ERTY CR	IMES
NORTH HOLLYWOOD	1/22-	1/23-	+/-	%
	10/22	10/23	• /	,,
GRAND THEFT AUTO (GTA)	868	902	34	3.9%
THEFT FROM VEHICLE (BTFV)	1437	1457	20	1.4%
SUBTOTAL AUTO CRIMES	2305	2359	54	2.3%
BURGLARY	787	784	-3	-0.4%
THEFT (PERSONAL / OTHER)	1231	1417	186	15.1%
TOTAL PROPERTY CRIMES	4323	4560	237	5.5%

×	3.9%	×	1.4%	<b>√</b>	-0.4%	×	15.1%
	GTA		BTFV	BU	JRGLARY		THEFT

#### **PROPERTY CRIMES INCREASE**

There was a 3.9% increase in Grand Theft Auto (GTA) year-to-date, and a 1.4% increase in Burglary Theft From Vehicle (BTFV).

Commercial and Residential Burglary decreased 0.4% year-to-date in North Hollywood, while Personal / Other Theft increased 15.1%.

**Grand Theft Auto (GTA):** The theft or attempted theft of a motor vehicle including car, truck, or motorcycle.

**Burglary Theft From Vehicle (BTFV):** The theft or attempted theft of property from a motor vehicle.

**Burglary:** The unlawful entry of a commercial or residential structure to commit a felony or a theft.

Theft: The unlawful taking, carrying, leading, or riding away of property from the possession of another including bicycle theft, pickpocket, purse snatching, theft from person, shoplifting, etc.

- For local crime mapping with up to 6-months current LAPD data, visit www.crimemapping.com
  - For local crime alerts, visit www.spotcrime.com

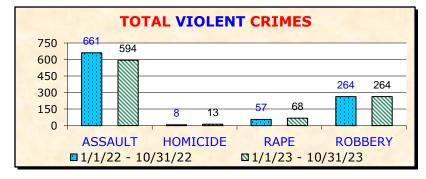
# North Hollywood Area

### **LAPD Part I Crimes Summary**

1/1/23 - 10/31/23 10-Month YTD Results



# NoHo Violent Crimes



YEAR-TO-DATE	TOT	AL VIOL	ENT CRI	MES
NORTH HOLLYWOOD	1/22- 10/22	1/23- 10/23	+/-	%
AGGRAVATED ASSAULT	661	594	-67	-10.1%
HOMICIDE	8	13	5	62.5%
RAPE	57	68	11	19.3%
ROBBERY	264	264	0	0.0%
TOTAL VIOLENT CRIMES	990	939	-51	-5.2%

<b>√ -10.1</b> %	<b>×</b> 62.5%	<b>×</b> 19.3%	<b>0.0%</b>
ASSAULT	HOMICIDE	RAPE	ROBBERY

#### **VIOLENT CRIMES DECREASE**

There was a 10.1% decrease in Aggravated Assault during the past 10-months, while Homicide increased.

Rape and other Sex Crimes increased 19.3% year-to-date, while Robbery held steady in North Hollywood.

Aggravated Assault: An attack by one person upon another for the purpose of inflicting severe or aggravated bodily injury usually accompanied by the use of a weapon or by means likely to produce death or great bodily harm (statistics include domestic violence). Homicide: Murder and non-negligent manslaughter — the willful killing of one human being by another.

Rape: Penetration without consent of the victim including any gender of victim or perpetrator (physical resistance is not required). Statutory offenses (victim under age of consent) are excluded from Part I Crimes. Robbery: The taking of anything of value from the care, custody, or control of a person by force or threat of force or violence and/or by putting the victim in fear.



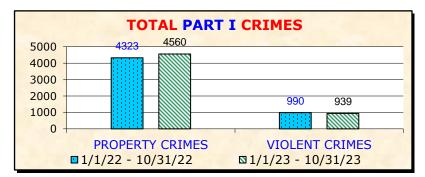
In case of <u>emergency</u>, dial 9-1-1

To report any non-emergency crime, call 1.877.ASK.LAPD (1.877.275.5273)

For general inquiries and information, call NoHo LAPD Front Desk 1.818.754.8300

www.lapdonline.org/north-hollywood-community-police-station

## Total Notto Part 1 Crimes



YEAR-TO-DATE	<b>TO</b> 1	TAL PAR	T I CRII	MES
NORTH HOLLYWOOD	1/22- 10/22	1/23- 10/23	+/-	%
TOTAL PROPERTY CRIMES	4323	4560	237	5.5%
TOTAL VIOLENT CRIMES	990	939	-51	-5.2%
TOTAL PART I CRIMES	5313	5499	186	3.5%

×	2.3%	×	5.5%	<b>V</b>	-5.2%	×	3.5%
	AUTO	PR	OPERTY	\	/IOLENT		PART I

#### **TOTAL PART I CRIMES INCREASE**

Auto Crimes including GTA and BTFV increased 2.3% year-to-date, while Total Property Crimes increased 5.5%.

Total Violent Crimes decreased 5.2% during the past 10-months, and Total Part I Crimes increased 3.5% in North Hollywood.

Part I Crime: The law enforcement term for serious and/or violent crimes that includes auto theft, burglary, personal theft, aggravated assault, homicide, sex crimes, and robbery, which comply with the FBI Uniform Crime Reporting Guidelines.

 Statistics from LAPD "Crime Data from 2020 to Present" dataset on City of Los Angeles Open Data Portal

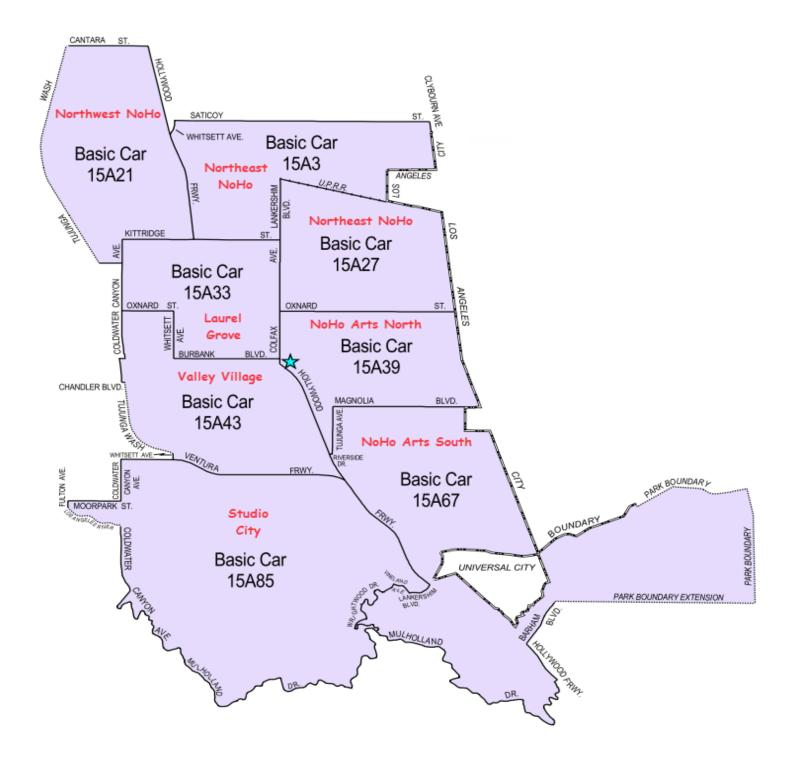
#### • Pamphlet sponsored by


Public Safety & Emergency Preparedness Committee NoHo Neighborhood Council

• For feedback about this pamphlet, eMail <a href="mailto:robm4NoHo@gmail.com">robm4NoHo@gmail.com</a>

# North Hollywood Area

## **LAPD Basic Car Map**





In case of emergency, dial 9-1-1

To report any non-emergency crime, call 1.877.ASK.LAPD (1.877.275.5273)

For general inquiries and information, call NoHo LAPD Front Desk 1.818.754.8300

www.lapdonline.org/north-hollywood-community-police-station

#### **LAPD BASIC CAR 15A03**

Senior Lead Officer: Gabriel Ahedo eMail: 33107@lapd.online Cell Phone: 1.818.634.0949

#### LAPD BASIC CAR 15A21

Senior Lead Officer: Carol Sawamura eMail: 31322@lapd.online Cell Phone: 1.818.634.0852

#### LAPD BASIC CAR 15A27

Senior Lead Officer: Cesar Gonzalez eMail: 36888@lapd.online Cell Phone: 1.424.552.0256

#### **LAPD BASIC CAR 15A33**

Senior Lead Officer: Jennifer DuVally eMail: 30991@lapd.online Cell Phone: 1.818.634.0809

#### LAPD BASIC CAR 15A39

Senior Lead Officer: Jonathan Ojeda eMail: 39607@lapd.online Cell Phone: 1.424.298.5040

#### LAPD BASIC CAR 15A43

Senior Lead Officer: Robert Benavidez eMail: 32151@lapd.online Cell Phone: 1.818.634.0978

#### LAPD BASIC CAR 15A67

Senior Lead Officer: Kurtis Delbar eMail: 38887@lapd.online Cell Phone: 1.424.267.9558

#### **LAPD BASIC CAR 15A85**

Senior Lead Officer: Shawn Smith eMail: 33751@lapd.online Cell Phone: 1.818.634.2593


Some types of non-emergency crimes may be reported to LAPD online such as Theft; Theft From Vehicle; Lost Property; Minor Traffic Collisions; Hit and Run; and Vandalism. Online Police Reports may be filed in English or Spanish at https://www.lapdonline.org/file-a-police-report/ If this is an emergency or crime in progress, dial 9-1-1

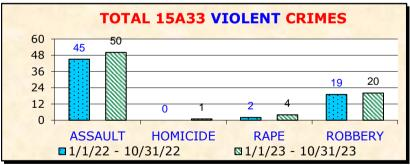
#### LAPD BASIC CAR 15A

Senior Lead Officer: Jennifer DuVally eMail: 30991@lapd.online Cell Phone: 1.818.634.0809

North Hollywood LAPD Basic Car 15A33 includes Laurel Grove and neighborhoods from Coldwater to Colfax > Kittridge to Burbank.

YEAR-TO-DATE	TO	AL PAR	T I CRI	MES
BASIC CAR 15A33	1/22- 10/22	1/23- 10/23	+/-	%
GRAND THEFT AUTO (GTA) THEFT FROM VEHICLE (BTFV)	71 108	80 122	9 14	12.7% 13.0%
SUBTOTAL AUTO CRIMES	179	202	23	12.8%
BURGLARY THEFT (PERSONAL / OTHER)	81 98	74 164	-7 66	-8.6% 67.3%
TOTAL PROPERTY CRIMES	358	440	82	22.9%
AGGRAVATED ASSAULT HOMICIDE RAPE ROBBERY	45 0 2 19	50 1 4 20	5 1 2 1	11.1% 100% 5.3%
TOTAL VIOLENT CRIMES	66	75	9	13.6%
TOTAL PART I CRIMES	424	515	91	21.5%








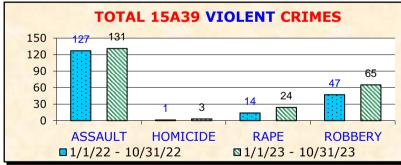
#### **LAPD BASIC CAR 15**

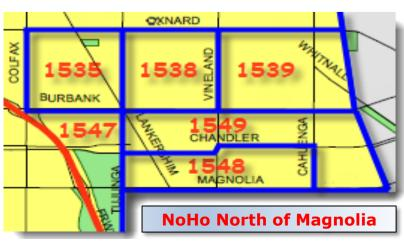
Senior Lead Officer: Jonathan Ojeda eMail: 39607@lapd.online Cell Phone: 1.424.298.5040

North Hollywood LAPD Basic Car 15A39 includes the **NoHo** Arts District north of Magnolia; NoHo Metro Red and Orange Line Stations; North Hollywood Park south to Riverside; and neighborhoods from Colfax to Clybourn > Oxnard to Magnolia.

YEAR-TO-DATE	<b>TO</b> 1	TAL PAR	T I CRII	MES
BASIC CAR 15A39	1/22- 10/22	1/23- 10/23	+/-	%
GRAND THEFT AUTO (GTA) THEFT FROM VEHICLE (BTFV)	147 204	107 196	-40 -8	-27.2% -3.9%
SUBTOTAL AUTO CRIMES	351	303	-48	-13.7%
BURGLARY THEFT (PERSONAL / OTHER) TOTAL PROPERTY CRIMES	86 256 693	84 224 611	-2 -32 -82	-2.3% -12.5% -11.8%
AGGRAVATED ASSAULT HOMICIDE RAPE ROBBERY	127 1 14 47	131 3 24 65	4 2 10 18	3.1% 200% 71.4% 38.3%
TOTAL VIOLENT CRIMES	189	223	34	18.0%
TOTAL PART I CRIMES	882	834	-48	-5.4%








#### LAPD BASIC CAR 1

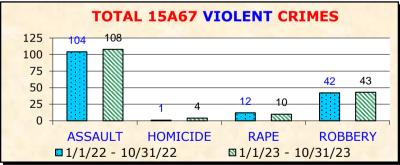
Senior Lead Officer: Kurtis Delbar

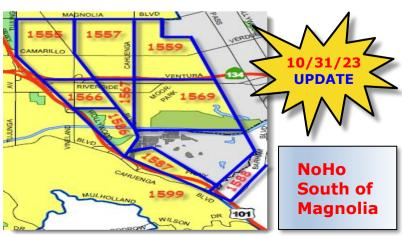
eMail: 38887@lapd.online Cell Phone: 1.424.267.9558

North Hollywood LAPD Basic Car 15A67 includes the NoHo Arts District south of Magnolia; Toluca Lake; West **Toluca Lake**; and neighborhoods from Hollywood Fwy to Burbank City Limits > Magnolia to Mulholland.

YEAR-TO-DATE	T01	TAL PAR	T I CRII	MES
BASIC CAR 15A67	1/22- 10/22	1/23- 10/23	+/-	%
GRAND THEFT AUTO (GTA)	159	143	-16	-10.1%
THEFT FROM VEHICLE (BTFV)	287	294	7	2.4%
SUBTOTAL AUTO CRIMES	446	437	-9	-2.0%
BURGLARY	149	134	-15	-10.1%
THEFT (PERSONAL / OTHER)	203	192	-11	-5.4%
TOTAL PROPERTY CRIMES	798	763	-35	-4.4%
AGGRAVATED ASSAULT	104	108	4	3.8%
HOMICIDE	104	4	3	300%
RAPE	12	10	-2	-16.7%
ROBBERY	42	43	1	2.4%
TOTAL VIOLENT CRIMES	159	165	6	3.8%
TOTAL PART I CRIMES	957	928	-29	-3.0%








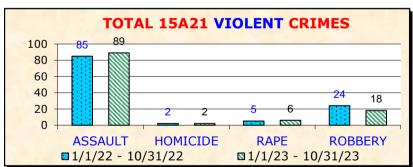
#### LAPD BASIC CAR 15A21

Senior Lead Officer: Carol Sawamura eMail: 31322@lapd.online Cell Phone: 1.818.634.0852

North Hollywood LAPD Basic Car 15A21 includes a portion of Sun Valley and neighborhoods from Tujunga Wash to Hollywood Fwy > Cantara to Kittridge.

YEAR-TO-DATE	T01	TAL PAR	T I CRII	MES
BASIC CAR 15A21	1/22- 10/22	1/23- 10/23	+/-	%
GRAND THEFT AUTO (GTA) THEFT FROM VEHICLE (BTFV)	65	125	60	92.3%
SUBTOTAL AUTO CRIMES	105 170	122 247	17 77	16.2% 45.3%
BURGLARY THEFT (PERSONAL / OTHER)	85 87	87 77	2 -10	2.4% -11.5%
TOTAL PROPERTY CRIMES	342	411	69	20.2%
AGGRAVATED ASSAULT HOMICIDE RAPE ROBBERY	85 2 5 24	89 2 6 18	4 0 1 -6	4.7% 0.0% 20.0% -25.0%
TOTAL VIOLENT CRIMES	116	115	-1	-0.9%
TOTAL PART I CRIMES	458	526	68	14.8%





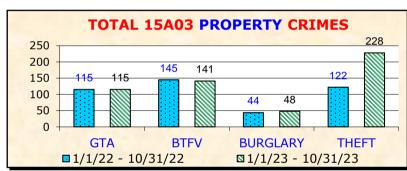


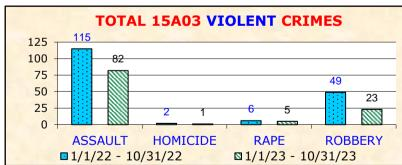
#### **LAPD BASIC CAR 15A03**

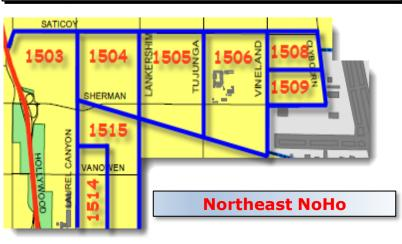
Senior Lead Officer: Gabriel Ahedo eMail: 33107@lapd.online Cell Phone: 1.818.634.0949

North Hollywood LAPD Basic Car 15A03 includes neighborhoods from Hollywood Fwy to Clybourn > Saticoy to Kittridge.

YEAR-TO-DATE	TOT	TAL PAR	T I CRII	MES
BASIC CAR 15A03	1/22- 10/22	1/23- 10/23	+/-	%
GRAND THEFT AUTO (GTA)	115		0	0.0%
THEFT FROM VEHICLE (BTFV)	145	141	-4	-2.8%
SUBTOTAL AUTO CRIMES	260	256	-4	-1.5%
BURGLARY	44	48	4	9.1%
THEFT (PERSONAL / OTHER)	122	228	106	86.9%
TOTAL PROPERTY CRIMES	426	532	106	24.9%
AGGRAVATED ASSAULT	115	82	-33	-28.7%
HOMICIDE	113	82	-33 -1	-28.7% -50.0%
RAPE	6	5	-1	-16.7%
ROBBERY	49	23	-26	-53.1%
TOTAL VIOLENT CRIMES	172	111	-61	-35.5%
TOTAL PART I CRIMES	598	643	45	7.5%








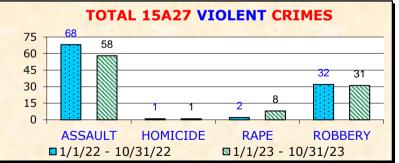
#### LAPD BASIC CAR 15A2

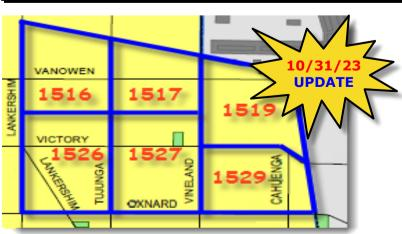
Senior Lead Officer: Cesar Gonzalez eMail: 36888@lapd.online Cell Phone: 1.424.552.0256

North Hollywood LAPD Basic Car 15A27 includes neighborhoods from Lankershim to Clybourn > Railroad to Oxnard.

YEAR-TO-DATE	TOTAL PART I CRIMES			
BASIC CAR 15A27	1/22- 10/22	1/23- 10/23	+/-	%
GRAND THEFT AUTO (GTA) THEFT FROM VEHICLE (BTFV)	115 98	105 97	-10 -1	-8.7% -1.0%
SUBTOTAL AUTO CRIMES	213	202	-11	-5.2%
BURGLARY THEFT (PERSONAL / OTHER)	70 137	61 171	-9 34	-12.9% 24.8%
TOTAL PROPERTY CRIMES	420	434	14	3.3%
AGGRAVATED ASSAULT HOMICIDE RAPE ROBBERY	68 1 2 32	58 1 8 31	-10 0 6 -1	-14.7% 0.0% 300% -3.1%
TOTAL VIOLENT CRIMES	103	98	-5	-4.9%
TOTAL PART I CRIMES	523	532	9	1.7%
TOTAL FART I CRIMES	323	332	9	1.7 70








#### **LAPD BASIC CAR 15A4**

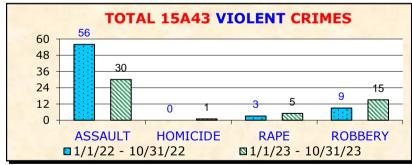
Senior Lead Officer: Robert Benavidez eMail: 32151@lapd.online Cell Phone: 1.818.634.0978

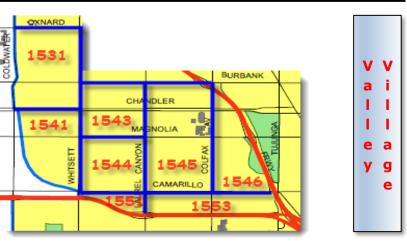
North Hollywood LAPD Basic Car 15A43 includes Valley Village and neighborhoods from Coldwater to Hollywood Fwy > Burbank

to Ventura Fwy.

YEAR-TO-DATE	YEAR-TO-DATE TOTAL PART I CRIME				
BASIC CAR 15A43	1/22- 10/22	1/23- 10/23	+/-	%	
GRAND THEFT AUTO (GTA) THEFT FROM VEHICLE (BTFV)	92 193	129 210	37 17	40.2% 8.8%	
SUBTOTAL AUTO CRIMES	285	339	54	18.9%	
BURGLARY THEFT (PERSONAL / OTHER) TOTAL PROPERTY CRIMES	78 124 487	82 108 529	4 -16 42	5.1% -12.9% 8.6%	
AGGRAVATED ASSAULT HOMICIDE RAPE ROBBERY	56 0 3 9	30 1 5 15	-26 1 2 6	-46.4% 66.7% 66.7%	
TOTAL VIOLENT CRIMES	68	51	-17	-25.0%	
TOTAL PART I CRIMES	555	580	25	4.5%	








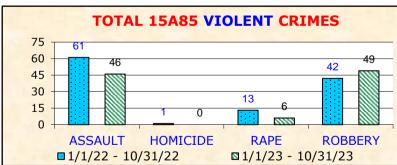
#### LAPD BASIC CAR

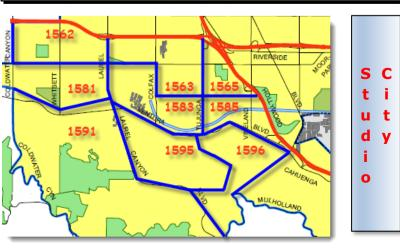
Senior Lead Officer: Shawn Smith eMail: 33751@lapd.online Cell Phone: 1.818.634.2593

North Hollywood LAPD Basic Car 15A85 includes Studio City and neighborhoods from Coldwater to Hollywood Fwy > Ventura Fwy to Mulholland.

YEAR-TO-DATE	TOTAL PART I CRIMES			
BASIC CAR 15A85	1/22- 10/22	1/23- 10/23	+/-	%
GRAND THEFT AUTO (GTA) THEFT FROM VEHICLE (BTFV)	104 297	98 275	-6 -22	-5.8% -7.4%
SUBTOTAL AUTO CRIMES	401	373	-28	-7.0%
BURGLARY THEFT (PERSONAL / OTHER) TOTAL PROPERTY CRIMES	194 204 799	214 253 840	20 49 41	10.3% 24.0% 5.1%
AGGRAVATED ASSAULT HOMICIDE RAPE ROBBERY	61 1 13 42	46 0 6 49	-15 -1 -7 7	-24.6% -100% -53.8% 16.7%
TOTAL VIOLENT CRIMES	117	101	-16	-13.7%
TOTAL PART I CRIMES	916	941	25	2.7%





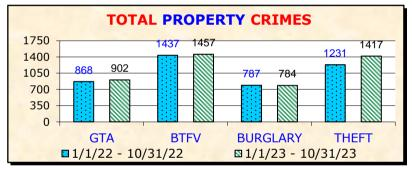


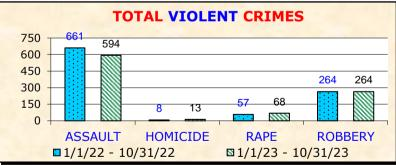
#### NORTH HOLLYWOOD LAPD

The communities served by the North Hollywood LAPD include North Hollywood, Studio City, Valley Village, Toluca Lake, West Toluca Lake, and a portion of Sun Valley.

We hope that access to local crime statistics may help the residents and businesses of North Hollywood to better understand the challenges we face as a community.

YEAR-TO-DATE	TOTAL PART I CRIMES			
NORTH HOLLYWOOD	1/22- 10/22	1/23- 10/23	+/-	%
GRAND THEFT AUTO (GTA)	868	902	34	3.9%
THEFT FROM VEHICLE (BTFV)	1437	1457	20	1.4%
SUBTOTAL AUTO CRIMES	2305	2359	54	2.3%
BURGLARY	787	784	-3	-0.4%
THEFT (PERSONAL / OTHER)	1231	1417	186	15.1%
TOTAL PROPERTY CRIMES	4323	4560	237	5.5%
AGGRAVATED ASSAULT	661	594	-67	-10.1%
HOMICIDE	8	13	-07 5	62.5%
RAPE	57	68	11	19.3%
ROBBERY	264	264	0	0.0%
TOTAL VIOLENT CRIMES	990	939	-51	-5.2%
TOTAL PART I CRIMES	5313	5499	186	3.5%





The law enforcement term for serious and/or violent crimes that includes auto theft, burglary, personal theft, aggravated assault, homicide, sex crimes, and robbery, which comply with the FBI Uniform Crime Reporting Guidelines.

• Statistics from LAPD "Crime Data from 2020 to Present" dataset

- on City of Los Angeles Open Data Portal
- For feedback about this pamphlet, eMail robm4NoHo@gmail.com



